


















The EQS SUV combines high performance with efficiency. You can achieve an electric range of up to 610 km (WLTP), depending on the motor, while also doing your bit for the environment. Because Mercedes me Charge not only





MBUX multimedia system.

Experience exciting entertainment with highlights such as the MBUX multimedia system, MBUX Hyperscreen and MBUX Augmented Reality with the optional Head-up Display equipment. All that remains is to decide whether you would prefer to sit in the first or second row of seats.

Assistance systems.

Intelligent features in your EQS SUV help you make the most of the vehicle's capabilities. Driving assistance systems and a range of drive programs encourage an energy-saving and anticipatory driving style. And efficiency-enhancing recuperation means you get the maximum out of your vehicle.





Multicontour seats for driver and front passenger.

Give yourself a treat: these multicontour seats (standard for AMG Line only) combine a wealth of adjustment options with exclusive feel-good extras. Individually inflatable air chambers make it possible to achieve the ideal seating position for you, coupled with intensive lateral support. The soothing massage effects, optionally with comforting warmth, make every journey a pleasure.

Exclusive trim elements.

High-quality, timeless, luxurious – the interior is a master class in aesthetics, featuring exclusive trim elements such as open-pore wood with Mercedes-Benz pattern in aluminium.

Illuminated running boards.

The illuminated running boards make it easier to get into your new EQS SUV. As well as making a visual statement, they are aerodynamically optimised.



The new power of electric mobility.

The Electric Vehicle Architecture from Mercedes-EQ provides for a wide range of maximum total outputs from 88kW to 265kW. All EQS SUVs have an electric powertrain (eATS) on the rear axle, while the versions with 4MATIC also have an eATS on the front axle. In the 4MATIC models, the Torque Shift function ensures intelligent, stepless distribution of the drive torque between the rear and front electric motors.

Rear axle steering.

See why Mercedes-Benz leads the way when it comes to parking, too – the rear axle steering adjusts the steering angle by up to 4.5° and significantly reduces the turning circle. Your car handles almost like a compact car during manoeuvring. At higher speeds, on the other hand, you drive with the effortless superiority afforded by the long wheelbase.

Electric Art Line.

An ingenious take on superior luxury – the Electric Art exterior accentuates your vehicle's design. Large trim elements in chrome and 21-inch light-alloy wheels emphasise the impressive dimensions. With the Electric Art interior, you can feel progressive luxury in every fibre of the interior. Attractive comfort seats with elegant contour lighting invite you to take your place behind the multifunction steering wheel in nappa leather. In addition, the ambient lighting orchestrates an array of atmospheric colour concepts.

AMG Line.

Underline the dynamic side of your vehicle with the expressive styling of the AMG Line. Combine the unmistakable purpose design with the sporty genes of Mercedes-AMG. The AMG Line interior lends your Mercedes a more visible and tangible sense of sportiness. In addition to the progressive aesthetics of the interior, the multifunction sports steering wheel with flattened bottom section and perforated grip area enhances driving pleasure. Sports seats with a dynamic seat upholstery layout give you excellent lateral support.







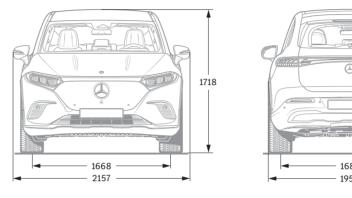


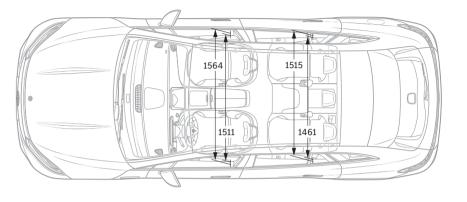
Technical data.

Electric motor Rated output (kW [hp]) Electric range (km) (WLTP) Acceleration from 0 to 100 km/h (s) Top speed (km/h) Consumption Power consumption (kWh/100km) Equivalent CO2 emissions (g/km) VES band High-voltage battery Usable capacity (kWh) Max. charging capacity DC (kW) Max. charging capacity AC (kW) DC charging time 10-80% SOC (net) (min) AC charging time 10-100% SOC (net) Wallbox/public 11 kW WEU (h) AC charging time 10%-100% SOC (net) at household socket 2.3 kW (h)

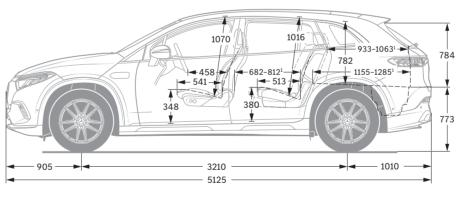
EQS 450 4MATIC SUV Electric Art	EQS 450 4MATIC SUV AMG Line
265 [360]	265 [360]
Up to 610	Up to 610
6.0	6.0
210	210
20.5	20.5
82	82
A1	A1
108.4	108.4
200	200
22	22
31	31
11.25	11.25
16.75	16.75

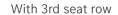
Dimensions.

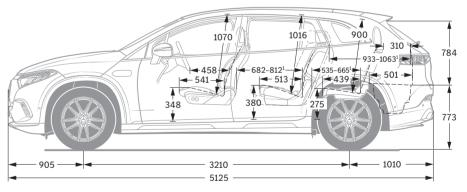




Standard equipment







¹ Movable rear bench seat. All figures in millimetres. The illustrated dimensions are mean values. They are valid for vehicles in basic specification and in unladen condition.

